Angular magnetoresistance oscillations in quasi-one-dimensional organic conductors in the presence of a crystal superstructure

Anand Banerjee and Victor M. Yakovenko

Department of Physics, Joint Quantum Institute and Center for Nanophysics and Advanced Materials, University of Maryland,
College Park, Maryland 20742-4111, USA

(Received 7 July 2008; published 8 September 2008)

We study the effect of crystal superstructures produced by orientational ordering of the ReO_4 and ClO_4 anions in the quasi-one-dimensional organic conductors, $(TMTSF)_2ReO_4$ and $(TMTSF)_2ClO_4$, on the angular magnetoresistance oscillations observed in these materials. Folding of the Brillouin zone due to anion ordering generates effective tunneling amplitudes between distant chains. These amplitudes cause multiple peaks in interlayer conductivity for the magnetic-field orientations along the rational crystallographic directions (the Lebed magic angles). Different wave vectors of the anion ordering in $(TMTSF)_2ReO_4$ and $(TMTSF)_2ClO_4$ result in the odd and even Lebed angles, as observed experimentally. When a strong magnetic field is applied parallel to the layers and perpendicular to the chains and exceeds a certain threshold, the interlayer tunneling between different branches of the folded electron spectrum becomes possible, and interlayer conductivity should increase sharply. This effect can be utilized to probe the anion ordering gaps in $(TMTSF)_2ClO_4$ and $(TMTSF)_2ReO_4$. An application of this effect to κ - $(ET)_2Cu(NCS)_2$ is also briefly discussed.

DOI: 10.1103/PhysRevB.78.125404 PACS number(s): 74.70.Kn, 72.15.Gd, 73.21.Ac

I. INTRODUCTION

The quasi-one-dimensional (Q1D) organic conductors $(TMTSF)_2X$ (where TMTSF is tetramethyltetraselenafulvalene and X represents a monovalent anion, such as PF₆, ClO₄, or ReO₄) have very interesting physical properties, including the quantum Hall effect and possibly triplet superconductivity.^{1,2} These materials consist of parallel conducting chains along the x axis, arranged in layers with the interchain spacing b along the y axis and the interlayer spacing c along the z axis. The electron-tunneling amplitudes between the TMTSF molecular sites are highly anisotropic in the three directions: t_a : t_b : t_c =2500:250:10 K.¹

These materials exhibit the angular magnetoresistance oscillations (AMRO), where resistivity strongly changes as a function of the magnetic-field orientation. There are three basic types of AMRO: the Lebed magic angles^{3–7} for the magnetic-field rotation in the (y,z) plane, the Danner-Kang-Chaikin (DKC) oscillations in the (x,z) plane, ^{8,9} and the third angular effect in the (x,y) plane. ^{10–12} The Lebed oscillations manifest themselves as sharp peaks in the interlayer conductivity σ_{zz} occurring when the magnetic field points from one chain to another along a rational crystallographic direction, as illustrated in Fig. 1. Approximating the triclinic crystal lattice of $(TMTSF)_2X$ by the orthogonal one, the magic Lebed angles can be written as

$$\frac{B_y c}{B_z b} = \frac{n}{m} \Leftrightarrow \sin \varphi \tan \theta = \frac{n b}{m c}, \tag{1}$$

where n and m are integer numbers and $\mathbf{B} = (B_x, B_y, B_z) = B(\sin \theta \cos \varphi, \sin \theta \sin \varphi, \cos \theta)$ is the magnetic field. Experimentally, the Lebed effect is the most pronounced for m=1. Lee and Naughton^{13,14} studied AMRO for generic orientations of \mathbf{B} , where all three effects coexist. They found that the Lebed oscillations are enhanced when $B_x \neq 0$,¹³ and the DKC oscillations still exist in the presence of $B_y \neq 0$.¹⁴

Although initially the different types of AMRO were treated as separate phenomena, a unified picture emerged in the recent years due to substantial experimental and theoretical progress. A three-dimensional visualization of the experimentally measured $\sigma_{zz}(B)$ (Ref. 15) demonstrated that the different types on AMRO can be viewed as modulations of the basic Lebed resonances. Measurements with carefully placed electric contacts¹⁶ proved that AMRO exist only in the transverse resistance R_{77} and not in the longitudinal resistance R_{xx} along the chains. Theory always predicted this difference, but many experiments observed AMRO in R_{xx} as well because of the mixing between different components of the conductivity tensor. AMRO were found not only in the dc conductivity but also in the ac conductivity at microwave frequencies. 17,18 The ac measurements were interpreted in terms of the so-called period orbit resonance (POR), 19 which is a generalization of the cyclotron resonance to more complicated (e.g., open) Fermi surfaces.²⁰ The ac resonances oc-

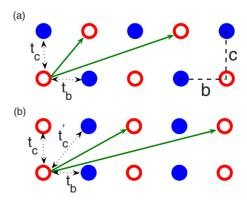


FIG. 1. (Color online) A view along the chains of a Q1D metal with the anion ordering at a wave vector \boldsymbol{Q} . The filled and open circles represent the chains with the energies $\pm E_g$. (a) (TMTSF)₂ReO₄ and \boldsymbol{Q} =(0,1/2,1/2). (b) (TMTSF)₂ClO₄ and \boldsymbol{Q} =(0,1/2,0).

cur at the angles depending on frequency ω and deviating from Eq. (1), ^{17,18} so the Lebed magic angles are not truly magic. ^{21,22} This observation eliminates theoretical scenarios proposing a radical change in the ground state of the system depending on the magnetic-field orientation along the magic or nonmagic angles. This conclusion is also supported by the absence of any angular effect in nuclear magnetic resonance (NMR). ²³

Given these experimental facts, AMRO most likely represent some sort of a resonance effect in the dc and ac transport coefficients. The first theoretical calculation along these lines was done in Ref. 24 using the Kubo formula with the electron wave functions for a magnetic field in the (y,z) plane. This quantum-mechanical calculation was then generalized to include the B_x component of the magnetic field²⁵ and the anion superstructure of (TMTSF)₂ClO₄. ^{26,27} In another theoretical approach, the Boltzmann kinetic equation was solved for a constant relaxation time τ by using quasiclassical electron trajectories on the Fermi surface. 11-14,19,20,28-31 This solution can be written in a general form using the so-called Shockley tube integral³² or the Chambers formula,³³ see also the book.³⁴ In the third theoretical approach, the interlayer conductivity was calculated using a perturbation theory in the electron-tunneling amplitude between two layers. 35-37 In this approach, AMRO originate from the Aharonov-Bohm quantum interference in interlayer tunneling in the presence of a magnetic field.³⁷ All these three seemingly different theoretical approaches produce the same final results and are essentially equivalent.

Despite substantial progress in understanding of AMRO in Q1D conductors, some experimental results remain unexplained. One open problem is the angular oscillations of the Nernst effect.³⁸ Another unresolved problem is the angular minimum and saturation of the interlayer resistivity R_{zz} observed for a magnetic field in the y direction.^{6,14,15,39} Although the manifestations of AMRO are qualitatively similar in all members of the (TMTSF)₂X family, direct comparison of the measurements in (TMTSF)₂PF₆, (TMTSF)₂ClO₄, and (TMTSF)₂ReO₄ shows substantial differences.³⁹

For a magnetic-field rotation in the (y,z) plane with B_x =0, only three strong Lebed peaks in σ_{zz} with n=0, ± 1 are observed in (TMTSF)₂PF₆.^{6,39} When special care is taken to ensure that $B_r = 0$, the very weak peaks with $n = \pm 2$ in (TMTSF)₂PF₆ disappear completely. ¹⁵ In contrast, in (TMTSF)₂ReO₄, strong Lebed oscillations are observed up to $n = \pm 11.40$ In (TMTSF)₂ClO₄, the Lebed oscillations are much weaker in amplitude than in (TMTSF)₂PF₆ and (TMTSF)₂ReO₄,³⁹ but many Lebed resonance can be detected after differentiation of the data with respect to the angle of rotation.^{4,5} The strength of the DKC oscillations is also very different in these materials. The DKC oscillations are quite strong in (TMTSF)₂ClO₄, where they were originally discovered.⁸ In (TMTSF)₂PF₆, Kang et al.⁹ found very weak DKC oscillations, but Danner and Chaikin³⁹ found them to be substantial. However, in (TMTSF)₂ReO₄, the DKC oscillations are extremely weak and almost invisible.³⁹ This dramatic difference in manifestations of AMRO in the three materials requires a theoretical explanation.

When a magnetic field is rotated in the (y,z) plane at B_x =0, the theoretical calculations cited above show that the

Lebed peaks in σ_{zz} can exist only for those magic angles (n,m) where the interchain tunneling amplitudes in the directions nb+mc are present. ^{24,41} It is reasonable to expect that the interplane tunneling amplitudes in $(TMTSF)_2PF_6$ exist between the nearest and next-nearest chains in the c and $c \pm b$ directions (see Fig. 1). This would explain why only the Lebed resonance with n=0, ± 1 are observed in $(TMTSF)_2PF_6$. However, many magic angles with big numbers n are observed in $(TMTSF)_2ClO_4$ and $(TMTSF)_2ReO_4$. It is hard to imagine that direct electron overlap exists between the chains separated by 11 interchain distances.

One way to resolve this problem is to take into account the nonlinear electron dispersion along the chains. (All theoretical papers cited above make a linearized approximation for the electron dispersion along the chains.) The first attempt in this direction was made in Ref. 42, and a more systematic study was presented in Refs. 43 and 44. The nonlinearity can indeed generate an effect similar, albeit not completely equivalent, to the presence of many interchain tunneling amplitudes. However, the nonlinearity alone is not sufficient to explain the differences in AMRO between the three compounds. Another problem is the absence of the DKC oscillations in (TMTSF)₂ReO₄. One might think that quantum coherence is too low in this material but the existence of 21 Lebed oscillations clearly refutes this idea. 40 We see that a detailed theoretical understanding of AMRO in the (TMTSF)₂X materials is challenging and requires additional ideas.

We believe that the key to understanding the differences in AMRO is the presence of anion ordering in (TMTSF)₂ClO₄ and (TMTSF)₂ReO₄, and its absence in (TMTSF)₂PF₆. PF₆ is an octagonal centrosymmetric anion, which does not experience any orientational ordering at low temperatures. In contrast, ClO₄ and ReO₄ are tetragonal anions without inversion symmetry. Because their crystal sites have inversion symmetry, these anions have two different orientations of the same energy. At low temperatures, the anions experience orientational ordering and produce superstructures 1 with the wave Q = (0, 1/2, 0) in (TMTSF)₂ClO₄ (under ambient pressure) and Q = (0, 1/2, 1/2) in (TMTSF)₂ReO₄ (under pressure greater than about 10 kbar), as shown in Fig. 1. Formation of a crystal superstructure affects electron spectrum by folding the Brillouin zone. In this paper, we show that reconstruction of the electron dispersion caused by the anion ordering generates effective tunneling amplitudes between many distant chains. This effect explains why many Lebed angles are observed in (TMTSF)₂ReO₄ and (TMTSF)₂ClO₄ but not in (TMTSF)₂PF₆. It also explains why the magic angles [Eq. (1)] are observed only for odd n in (TMTSF)₂ReO₄ (Ref. 40) and only for even n in $(TMTSF)_2ClO_4$ (Refs. 4 and 5) at m=1. We also explain the differences in the DKC oscillations within the same framework.

In contrast to the previous theories of AMRO for the anion superstructure of $(TMTSF)_2ClO_4, ^{26,27,30,43}$ we take into account the direct effect of anion ordering on the interlayer tunneling amplitude, which is especially important for $(TMTSF)_2ReO_4$. In this way, we can capture the characteristic features of AMRO in the three compounds without invoking the nonlinearity of the longitudinal electron dispersion. 43,44

In the second part of the paper (Sec. VI), we study the effect of a strong magnetic field parallel to the layers. We show that when B_y is strong enough and exceeds a certain threshold related to the anion gap E_g the interlayer tunneling between different branches of the folded electron dispersion becomes possible, and σ_{zz} should increases sharply. Experimental observation of this effect would allow direct measurement of E_g . This effect can be also applied to study the interband tunneling in κ -(ET)₂Cu(NCS)₂. A theory of this effect cannot be formulated within the framework of quasiclassical orbits on a warped Fermi surface. We calculate an interlayer conductivity in the presence of anion ordering using the quantum limit, where the electron wave functions are confined to the layers due to a strong parallel magnetic field. $^{45-48}$

II. CALCULATION OF INTERLAYER CONDUCTIVITY

The general form of the electron dispersion in a Q1D metal is

$$\varepsilon(\mathbf{k}) = \pm \hbar v_F(k_x + k_F) + \varepsilon_\perp(k_v, k_z), \tag{2}$$

where the energy ε is measured from the Fermi energy and $k = (k_x, k_y, k_z)$ is the electron wave vector. Here we linearize the dispersion along the chains with the Fermi velocity v_F near the Fermi wave vectors $\pm k_F$. There are two sheets of the open Fermi surface, but we present calculations only for the sheet with $+v_F$. Since $t_c \ll t_b$, we can expand the transverse dispersion ε_{\perp} to the lowest order in the interlayer tunneling amplitude t_c .

$$\varepsilon_{\perp}(k_{\nu}, k_{\tau}) = 2t_b \varepsilon_{\nu}(k_{\nu}b) + 2t_c f(k_{\nu}b) \cos(k_{\tau}c). \tag{3}$$

For a simple model with electron tunneling between the nearest chains in the absence of a superstructure, Eq. (3) reduces to a standard tight-binding expression with $\varepsilon_y(k_y) = \cos(k_y b)$ and $f(k_y b) = 1$. However, we will show in Secs. IV and V that a nontrivial function $f(k_y b)$ appears in the interlayer tunneling term in the presence of anion ordering. This effect was not considered in previous literature and plays a crucial role in our consideration.

From the dispersion relation (2), we obtain the electron velocity $\mathbf{v} = \partial \varepsilon / \hbar \partial \mathbf{k}$,

$$v_x = v_F$$
, $v_y \approx \frac{2t_b}{\hbar} \frac{d\varepsilon_y}{dk_y}$, $v_z = -\frac{2t_c c}{\hbar} f(k_y b) \sin(k_z c)$. (4)

In the quasiclassical approximation, the time-dependent electron wave vector $k^{(t)}$ follows the equation of motion,

$$\hbar \frac{d\mathbf{k}^{(t)}}{dt} = e\mathbf{v}^{(t)} \times \mathbf{B}, \tag{5}$$

where e is the electron charge, and the magnetic field \mathbf{B} is in the System International (SI) units. Given that $v_x = v_F \gg v_z$, we find

$$\frac{dk_y^{(t)}}{dt} \approx -\frac{ev_F B_z}{\hbar}, k_y^{(t)} = -\frac{\omega_c t}{\hbar} + k_y^{(0)}, \omega_c = \frac{ebv_F B_z}{\hbar}, \quad (6)$$

where ω_c is the analog of the cyclotron frequency for the open Fermi surface. The equation of motion for k_z is

$$dk_z = \frac{e}{\hbar} \left(v_F B_y dt - \frac{2t_b B_x}{\hbar} \frac{d\varepsilon_y}{dk_y} dt \right). \tag{7}$$

Using dk_v/dt from Eq. (6), we get

$$ck_z^{(t)} = B_y' \omega_c t + B_x' \varepsilon_y(k_y^{(t)}) + ck_z^{(0)},$$
 (8)

where we introduced the dimensionless parameters,

$$B'_{y} = \frac{B_{y}}{B_{z}} \frac{c}{b}, \quad B'_{x} = \frac{B_{x}}{B_{z}} \frac{2t_{b}c}{\hbar v_{F}}.$$
 (9)

The variables B'_y and B'_x are proportional to the tangents of the magnetic-field projections onto the (y,z) and (x,z) planes, respectively.

The interlayer conductivity σ_{zz} is given by the Shockley tube integral, ³⁴

$$\sigma_{zz} = \frac{4e^2}{\hbar} \int \int \frac{dk_y^{(0)} dk_z^{(0)}}{(2\pi)^3 v_F} \int_{-\infty}^0 dt \ v_z(\mathbf{k}^{(0)}) v_z(\mathbf{k}^{(t)}) e^{t(1/\tau - i\omega)},$$
(10)

where τ is a relaxation time and the factor 4 comes from the two spin projections and the two sheets of the Fermi surface. Substituting Eqs. (4), (6), and (8) into Eq. (10), we find the real part of σ_{zz} ,

$$\sigma_{zz} = \frac{e^{2}t_{c}^{2}c}{\pi^{2}\hbar^{3}\omega_{c}v_{F}b} \mathcal{R}e\sum_{\mp} \int_{0}^{2\pi} d\phi \int_{0}^{\infty} d\eta f(\phi)f(\phi+\eta)$$

$$\times \exp\{iB'_{x}[\varepsilon_{y}(\phi) - \varepsilon_{y}(\phi+\eta)]$$

$$-\eta[1/\omega_{c}\tau - iB'_{y} \mp i\omega/\omega_{c}]\}, \tag{11}$$

where $\phi = bk_{\gamma}^{(0)}$ and $\eta = -\omega_c t$. Expanding the periodic functions $f(\phi)e^{iB_{\chi}^{\gamma}\varepsilon(\phi)}$ in Eq. (11) into the Fourier series with the coefficients.

$$A_n(B_x') = \frac{1}{2\pi} \int_0^{2\pi} e^{-in\phi} f(\phi) e^{iB_x' \varepsilon_y(\phi)} d\phi, \qquad (12)$$

we obtain

$$\frac{\sigma_{zz}}{\sigma_0} = \frac{1}{2} \sum_{x} \sum_{n=-\infty}^{\infty} \frac{|A_n(B_x')|^2}{1 + (\omega_c \tau)^2 (n - B_y' \mp \omega/\omega_c)^2}.$$
 (13)

Here $\sigma_0 = (4e^2t_c^2\tau c)/(\pi\hbar^3v_F b)$ is the interlayer dc conductivity at B=0 and the \pm terms are the contributions from the two sheets of the Fermi surface. In the rest of the paper, we shall focus on the dc conductivity σ_{zz} at $\omega=0$ although Eq. (13) also gives the ac conductivity.

The Lebed effect corresponds to the resonant peaks of σ_{zz} in Eq. (13) achieved at $B_y'=n$, where the condition (1) for m=1 is satisfied. In a simple model without anion ordering, where $\varepsilon_y = \cos(k_y b)$ and f=1, Eq. (12) reduces to $A_n(B_x')$ where J_n is the Bessel function. In this case, Eq. (13) reproduces the result found in Refs. 25, 31, and 35–37. However, the coefficients $J_n(B_x')$ vanish for $n \neq 0$ at $B_x=0$ so there are no Lebed oscillations in this model for a magnetic-field rotation in the (y,z) plane. The DKC effect originates from the oscillations of $J_n(B_x')$ vs B_x' in the numerator of Eq. (13).

Interestingly, Eq. (13) with $|A_n|^2 = J_n^2(B_x')$ and $\omega = 0$ is exactly the same as the equation ^{49,50} that describes the Mach-Zehnder interference in a superconducting qubit driven by an ac electric field and subjected to a dc bias. 49-53 The two states of the qubit correspond to the two adjacent layers of a Q1D conductor coupled by the tunneling amplitude t_c . The frequency of the ac field for the qubit maps to the frequency ω_c in Eq. (6), the detuning of the qubit maps to $B_v'\omega_c$ $=ecv_FB_v/\hbar$, and the amplitude of the ac modulation maps to B'_{r} in Eq. (9). The contour plot of Eq. (13) shown in Fig. 2 of Ref. 37 is exactly the same as in Refs. 49 and 50 and it represents the so-called Bessel staircase. The same equation also appears in the theory of laser cooling in ion traps.⁵⁴ This correspondence is not just a mathematical curiosity but it also reflects profound similarity between these highly coherent quantum system, where the oscillatory patterns are caused by phase interference due to applied electric and magnetic fields.

III. INTERLAYER CONDUCTIVITY IN (TMTSF)₂PF₆ WITHOUT ANION ORDERING

Let us first discuss the case of $(TMTSF)_2PF_6$, which does not have anion ordering. In order to observe more than one Lebed angle, we need to introduce the tunneling amplitude t_c' between next-nearest neighboring chains, as shown in Fig. 1(b). Including this term in the transverse dispersion [Eq. (3)], we find for $(TMTSF)_2PF_6$,

$$\varepsilon_{y}(\phi) = \cos \phi, \quad f(\phi) = 1 + 2\frac{t'_{c}}{t_{c}}\cos \phi, \quad \phi = bk_{y}. \quad (14)$$

In a more general case, where the amplitudes t_n corresponding to the tunneling vectors c+nb are present, the transverse dispersion relation can be written as

$$\varepsilon_{\perp}(k_y, k_z) = 2t_b \cos(k_y b) + 2\sum_l t_l \cos(k_z c + lk_y b). \quad (15)$$

Equation (14) is the special case of Eq. (15) with $t_0=t_c$ and $t_{+1}=t_c'$.

Generalizing the derivation presented in Sec. II to the transverse dispersion relation (15), we find that the interlayer conductivity σ_{zz} is given by Eq. (13) with the following coefficients A_n (Ref. 55):

$$A_n(B_x') = \frac{1}{t_c} \sum_{l} i^{n+l} t_l J_{n+l}(B_x').$$
 (16)

In the case of $(TMTSF)_2PF_6$, Eqs. (12) and (14) or Eq. (16) give

$$A_n(B_x') = i^n J_n(B_x') + i^{n+1} \frac{t_c'}{t_c} J_{n+1}(B_x') + i^{n-1} \frac{t_c'}{t_c} J_{n-1}(B_x').$$
(17)

Substituting Eq. (17) into Eq. (13), we obtain σ_{zz} for (TMTSF)₂PF₆. When B'_x =0, Eq. (17) gives nonzero coefficients A_n only for n=0 and n= \pm 1. Thus, Eq. (13) exhibits the Lebed peaks only at n=0 and n= \pm 1 with the heights proportional to t_c^2 and $(t_c')^2$ for a magnetic-field rotation in the (y,z) plane.

When we consider the DKC oscillations at $B'_y=0$, i.e., for a magnetic-field rotation in the (x,z) plane, the sum in Eq. (13) is dominated by the term with n=0 because the other terms have the big factor $(\omega_c \tau)^2$ in the denominator. Keeping only the term with n=0 and using Eq. (17), we can write approximately,

$$\frac{\sigma_{zz}(B_x')}{\sigma_0} \approx \left| J_0(B_x') + 2i \frac{t_c'}{t_c} J_1(B_x') \right|^2. \tag{18}$$

When t'_c =0, Eq. (18) vanishes for the angles where $J_0(B'_x)$ =0, which is a manifestation of the DKC oscillations. However, in the presence of $t'_c \neq 0$, Eq. (18) does not vanish for any angles so the DKC oscillations are partially suppressed, although some modulation of σ_{zz} vs B'_x remains. We see that the presence of tunneling amplitudes t_l to more distant chains enhances the Lebed oscillations but suppresses the DKC oscillations. This conclusion was already made in Ref. 37.

IV. ANION ORDERING IN (TMTSF)₂ReO₄

The ReO₄ anions order with the wave vector Q = (0, 1/2, 1/2) under pressure. This causes the energies of the odd and even chains to split by $\pm E_g$, as illustrated in Fig. 1(a). The Hamiltonian of interchain tunneling is described by a 2×2 matrix representing the even and odd chains:⁵⁶

$$H_{\perp} = \begin{pmatrix} E_g & 2t_b \cos(k_y b) + 2t_c \cos(k_z c) \\ \text{c.c.} & -E_g \end{pmatrix}. \tag{19}$$

The eigenvalues of the matrix (19) give the transverse electron dispersion relation,

$$\varepsilon_{\perp} = \pm \sqrt{\left[2t_b \cos(k_v b) + 2t_c \cos(k_z c)\right]^2 + E_g^2}.$$
 (20)

Expanding Eq. (20) to the zeroth and first order in t_c , we find the functions $\varepsilon_v(k_v)$ and $f(k_v)$ in Eq. (3),

$$\varepsilon_y(\phi) = \pm \sqrt{\cos^2 \phi + (E_g/2t_b)^2}, \quad \phi = bk_y,$$
 (21)

$$f(\phi) = \pm \frac{\cos \phi}{\sqrt{\cos^2 \phi + (E_e/2t_b)^2}}.$$
 (22)

The function $f(\phi)$ in Eq. (22) is close to a square wave for $E_g/t_b \le 1$, as shown in Fig. 2(a). Its Fourier coefficients A_n , given by Eq. (12) with $B'_r = 0$, are nonzero only for odd n and decay as 1/n. Transforming Eq. (3) from the momentum space to the real space, we find that the Fourier coefficients of f(k,b) generate effective interplane tunneling amplitudes along the vectors c + nb with odd n, which are shown in Fig. 1(a) by the arrows. Initially, the model has only the tunneling amplitudes t_b and t_c between the nearest chains, but the anion ordering generates effective tunneling amplitudes between many chains. The higher-order expansion of Eq. (20) in t_c would generate effective tunneling amplitudes along the vectors mc + nb with m and n of the same parity between the sites of the same type, either open circles or closed circles in Fig. 1(a). However, one should keep in mind that this heuristic real-space picture⁴⁰ is an oversimplification, and an accurate calculation in the momentum space should be performed as described above.

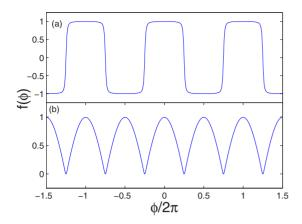


FIG. 2. (Color online) (a) Plot of the function $f(\phi)$ given by Eq. (22). (b) Plot of the second term in $f(\phi)$ given by Eq. (25). In both plots, $E_g/2t_b=0.1$.

In Fig. 3 we show the normalized dc conductivity calculated from Eq. (13) for $B_x'=0$ and $\omega_c\tau=\sqrt{50}$ using the Fourier coefficients A_n from Eq. (12). Since $A_n\neq 0$ only for odd n, therefore σ_{zz} has peaks only at the odd Lebed angles, as shown in Fig. 3 and observed in $(TMTSF)_2ReO_4$.⁴⁰ The higher-order expansion of Eq. (20) in t_c would generate peaks at the Lebed magic angles with m and n of the same parity in Eq. (1), as observed in Ref. 40. Because of the anion superstructure, Eq. (20) is highly nonlinear in $\cos \phi$; so its Fourier expansion generates a big number of harmonics, which produce a big number of Lebed peaks in AMRO. This is the qualitative reason why so many Lebed peaks are observed in $(TMTSF)_2ReO_4$, in contrast to $(TMTSF)_2PF_6$, which has no anion superstructure.

Figure 4 shows a contour plot of $\ln(\sigma_{zz}/\sigma_0)$ vs B_x' and B_y' , as calculated from Eq. (13) using Eqs. (12), (21), and (22). The conductivity is maximal at the vertical lines corresponding to the odd Lebed magic angles. At a fixed Lebed angle, the weak modulation of σ_{zz} vs B_x' (along a vertical line) corresponds to the DKC oscillations. Figure 4 shows that the DKC oscillations are very weak because the coefficients $A_n(B_x')$ [Eq. (12)] do not have zeros vs B_x' in the presence of anion ordering, unlike the Bessel functions $J_n(B_x')$ in a simple

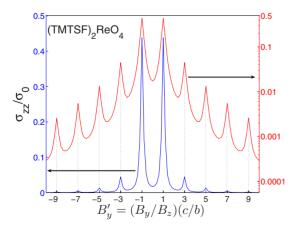


FIG. 3. (Color online) Normalized interlayer conductivity σ_{zz}/σ_0 calculated from Eq. (13) for (TMTSF)₂ReO₄ and plotted vs B'_{y} at B'_{x} =0 shown in the linear (left) and logarithmic (right) scales.

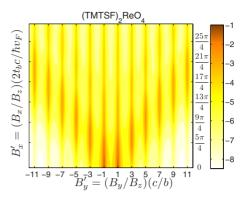


FIG. 4. (Color online) Contour plot of $\ln(\sigma_{zz}/\sigma_0)$ calculated from Eq. (13) for (TMTSF)₂ReO₄ at $\omega_c \tau = \sqrt{50}$.

model. This is a theoretical explanation of why the DKC oscillations in (TMTSF)₂ReO₄ are very weak and barely detectable experimentally.⁴⁰

V. ANION ORDERING IN (TMTSF)2ClO4

In the case of $(TMTSF)_2ClO_4$, in order to observe multiple Lebed angles, we need to take into account the tunneling amplitude t'_c introduced in Sec. III and shown in Fig. 1(b). For the anion ordering with Q = (0, 1/2, 0), the interchain tunneling is described by the Hamiltonian,

$$H_{\perp} = \begin{pmatrix} E_g + 2t_c \cos(k_z c) & \cos(k_y b)[2t_b + 4t'_c \cos(k_z c)] \\ \text{c.c.} & -E_g + 2t_c \cos(k_z c) \end{pmatrix}.$$
(23)

The eigenvalues of the matrix (23) give the transverse electron dispersion relation,

$$\varepsilon_{\perp} = 2t_c \cos(k_z c) \pm \sqrt{\cos^2(k_y b) [2t_b + 4t_c' \cos(k_z c)]^2 + E_g^2}.$$
(24)

Expanding Eq. (24) to the zeroth and first order in t_c and comparing it with Eq. (3), we find $\varepsilon_y(\phi)$ to be the same as in Eq. (21) and

$$f(\phi) = 1 \pm \frac{t_c'}{t_c} \frac{2\cos^2 \phi}{\sqrt{\cos^2 \phi + (E_o/2t_b)^2}}.$$
 (25)

Only the second term in Eq. (25) generates the coefficients A_n with $n \ne 0$ when substituted into Eq. (12) at $B_x = 0$. For $E_g/t_b \ll 1$, this term is close to a rectified cosine signal, as shown in Fig. 2(b), and its Fourier coefficients decay as $1/n^2$ for large n. It has nonzero Fourier coefficients only for even n, thus σ_{zz} vs B_y' has peaks at the even Lebed angles, as shown in Fig. 5 for $B_x' = 0$ and observed experimentally in (TMTSF)₂ClO₄.^{4,5} Because the second term in Eq. (25) is highly nonlinear in $\cos \phi$, it generates many harmonics and many Lebed peaks. However, they decay with the increase in n, faster in (TMTSF)₂ClO₄ than in (TMTSF)₂ReO₄. Moreover, because t_c' is small, the Lebed oscillations in (TMTSF)₂ClO₄ are weak, in agreement with the observations in Refs. 4, 5, and 39. As discussed in Sec. III, the DKC oscillations are controlled by the coefficient $A_0(B_x')$ in Eq.

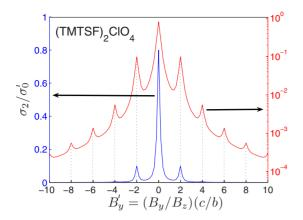


FIG. 5. (Color online) Plot of σ_2/σ_0' vs B_y' at $B_x'=0$ shown in the linear (left) and logarithmic (right) scales. σ_2 is the contribution to σ_{zz} in Eq. (13) from the second term in Eq. (25), and $\sigma_0' = \sigma_0 (t_c'/t_c)^2$.

(13). The first term in Eq. (25) gives the main contribution to $A_0(B_x')$, proportional to $J_0(B_x')$. Thus, the DKC oscillations are relatively strong in (TMTSF)₂ClO₄, as observed in Refs. 8 and 39, although they are somewhat reduced by the second term in Eq. (25).

We conclude that the different types of anion ordering in $(TMTSF)_2ReO_4$ and $(TMTSF)_2ClO_4$ can indeed explain the characteristic features of AMRO in these materials. In $(TMTSF)_2ReO_4$, the Lebed oscillations are strong and numerous but the DKC oscillations are very weak. In $(TMTSF)_2ClO_4$, the Lebed oscillations are numerous but weak, whereas the DKC oscillations are relatively strong. On the other hand, there is no anion superstructure in $(TMTSF)_2PF_6$. This material exhibits a few but strong Lebed oscillations and partially suppressed DKC oscillations.

VI. INTERBAND TUNNELING IN A STRONG MAGNETIC FIELD PARALLEL TO THE LAYERS

Folding of the Brillouin zone due to anion ordering produces two branches (or two bands) of the electron dispersion, which we label by the index $\alpha=\pm$ according to the sign in Eq. (21). The Fermi surfaces of the two bands, obtained from Eq. (2), are shown by the two solid lines in Fig. 6 for $E_g/t_b=0.1$. (This picture is for the Fermi-surface sheets near $+k_-$)

In this section, we study the interlayer conductivity in a strong magnetic field $(B_x, B_y, 0)$ parallel to the layers. We use the formalism developed in Refs. 35–37 and calculate σ_{zz} between just two layers, i.e., for a bilayer. Assuming that t_c is very weak, one can argue that, in the lowest order in t_c , the interlayer conductivity of a bulk multilayer crystal is determined by the interlayer conductivity between a pair of layers. ⁵⁶

The tunneling Hamiltonian between layers 1 and 2 is

$$\hat{H}_c = t_c \int \hat{\psi}_2^{\dagger}(\mathbf{r}) \hat{\psi}_1(\mathbf{r}) e^{i\chi(\mathbf{r})} d^2r + \text{H.c.} , \qquad (26)$$

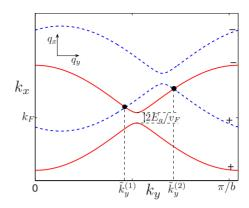


FIG. 6. (Color online) Fermi surfaces of two adjacent layers shifted by the vector \mathbf{q} of Eq. (28) due to an in-plane magnetic field. The Fermi surfaces for each layer (the solid lines and the dashed lines) consist of two bands separated by the gap $2E_g/v_F$ due to anion ordering and labeled + and -.

$$\chi(\mathbf{r}) = \frac{ec}{\hbar} A_z(\mathbf{r}), \quad A_z(\mathbf{r}) = B_x y - B_y x, \tag{27}$$

where $\hat{\psi}_{1,2}$ are the electron destruction operators in layers 1 and 2. Here A_z is the vector potential of the in-plane magnetic field and $\chi(r)$ is the corresponding gauge phase accumulated in the process of tunneling across the interlayer spacing c. Substituting Eq. (27) into Eq. (26) and using momentum representation in the (x,y) plane, we observe that the in-plane wave vector of the electron changes from k to k+q in the process of tunneling, k7 where the vector k9 is

$$q = (q_x, q_y) = \frac{ec}{\hbar}(B_y, -B_x).$$
 (28)

Thus, the Fermi surfaces of the second layer are shifted by the vector \mathbf{q} relative to the Fermi surfaces of the first layer as shown by the two dashed lines in Fig. 6. A similar picture was discussed for closed Fermi surfaces in semiconducting bilayers in Refs. 35 and 57–59.

The interlayer conductivity $\sigma_{zz}^{\alpha\beta}$ between the bands α and β is given by the following expression:^{35,60}

$$\sigma_{zz}^{\alpha\beta} = \frac{e^2 t_c^2 c}{\hbar \pi} \sum_{k} |M_{\alpha\beta}|^2 S(k, E_F) S(k + q, E_F), \qquad (29)$$

where $M_{\alpha\beta} = \langle \psi_{\alpha}^{(2)}(k+q) | \psi_{\beta}^{(1)}(k) \rangle$ is the scalar product between the in-plane electron wave functions belonging to adjacent layers. These matrix elements are discussed in more detail in Appendix. The total interlayer conductivity is the sum over all bands $\sigma_{zz} = \sum_{\alpha\beta} \sigma_{zz}^{\alpha\beta}$. The function $S(k, E_F)$ is the spectral density of the in-plane electron Green's function evaluated at the Fermi energy E_F as a function of the wave vector k. 35,60

$$S(\mathbf{k}, E_F) = \frac{2\Gamma}{\left[E_F - \varepsilon(\mathbf{k})\right]^2 + \Gamma^2},\tag{30}$$

where $\Gamma = \hbar/2\tau$ is the relaxation rate and $\varepsilon(k)$ is the electron dispersion within the layer.

When Γ is small, i.e., when the electron quasiparticles have a long lifetime τ , the spectral function (30) can be replaced by a delta function, $S(k, E_F) \approx 2\pi \delta [E_F - \varepsilon(k)]$. Substituting this expression into Eq. (29), we find

$$\sigma_{zz}^{\alpha\beta} = \frac{e^2 t_c^2 c |\widetilde{M}_{\alpha\beta}|^2}{\hbar \pi} \int \int dk_y dk_x \delta [\hbar v_F k_x + \alpha 2 t_b \varepsilon_y(k_y b)]$$

$$\times \delta [\hbar v_F (k_x - q_x) + \beta 2 t_b \varepsilon_y(k_y b - q_y b)], \tag{31}$$

where the matrix element $\tilde{M}_{\alpha\beta}$ is evaluated at the points where both delta functions are satisfied. Integrating Eq. (31) over k_r , we find

$$\sigma_{zz}^{\alpha\beta} = \frac{e^2 t_c^2 c |\tilde{M}_{\alpha\beta}|^2}{\pi \hbar^2 v_F} \int dk_y \delta[g_{\alpha\beta}(k_y)], \tag{32}$$

where the function $g_{\alpha\beta}(k_{\rm v})$ is

$$g_{\alpha\beta}(k_{v}) = v_{F}q_{x} + 2t_{b}[\alpha\varepsilon_{v}(k_{v}b) - \beta\varepsilon_{v}(k_{v}b - q_{v}b)]. \quad (33)$$

Taking the integral [Eq. (32)], we find

$$\sigma_{zz}^{\alpha\beta} = \frac{e^2 t_c^2 c}{\pi \hbar^2 v_F} \sum_{\tilde{k}_y} \frac{|M_{\alpha\beta}(\tilde{k}_y)|^2}{|\partial g_{\alpha\beta}/\partial k_y|},$$
 (34)

where the sum is taken over the points \tilde{k}_y where the equation $g_{\alpha\beta}(\tilde{k}_y) = 0$ is satisfied. Notice that the relaxation time τ drops out from Eq. (34), so σ_{zz} should be temperature-independent in a strong parallel magnetic field.³⁵

Equation (31) shows that a nonzero contribution to interlayer conductivity comes from the points where both delta functions are satisfied, i.e., the initial and final states belong to the Fermi surfaces of different layers. Geometrically, these are the intersection points $\tilde{k}_y^{(1)}$ and $\tilde{k}_y^{(2)}$ of the solid and dashed lines in Fig. 6. Depending on which Fermi surfaces intersect in Fig. 6, electrons can tunnel between different bands $\alpha, \beta = \pm$ in the folded Brillouin zone. The equation $g_{\alpha\beta}(\tilde{k}_y) = 0$ has solutions only in some regions of the (q_x, q_y) space, as shown by the thick solid lines in Figs. 7 and 8. Above the diagonal line in Figs. 7 and 8, the interlayer tunneling is possible only between the bands of the same type $\alpha = \beta$. If q_x exceeds the threshold value,

$$\hbar v_F q_x = B_y e c v_F \ge 2E_g, \tag{35}$$

the interlayer tunneling between different bands, $\alpha = -\beta$, becomes possible in the lower right region in Figs. 7 and 8. No interlayer tunneling is possible in the intermediate region in Figs. 7 and 8, where the shifted Fermi surfaces in Fig. 6 do not cross. The boundaries of the regions are determined by the condition that the displaced Fermi surface touches the other one.

The plots of the interlayer conductivity σ_{zz} , calculated from Eq. (34), are shown in Figs. 7 and 8 as functions of $B_y \propto q_x$ for several fixed values of $B_x \propto q_y$. We observe that the interlayer conductivity vanishes in the intermediate region and has peaks at the boundaries. The peaks originate from the increase in the phase volume in the integral [Eq. (31)] when the two Fermi surfaces touch each other. Figure 7 corresponds to the anion superstructure of (TMTSF)₂ReO₄.

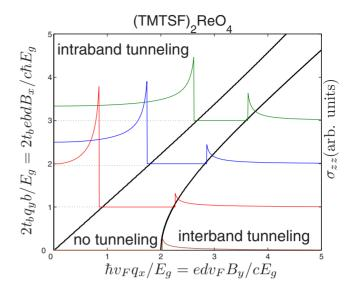


FIG. 7. (Color online) Phase diagram of interlayer tunneling vs the normalized in-plane magnetic-field components B_y and B_x . Tunneling between the same and different types of bands is possible in the upper left and the lower right regions of the diagram, correspondingly, and not possible in the intermediate region. The thin curves show the interlayer conductivity σ_{zz} calculated using Eq. (34) as a function of B_y for several values of B_x for the superstructure of (TMTSF)₂ReO₄.

We observe that, when the magnetic field is applied along the y axis $(B_x=0)$, the interlayer conductivity $\sigma_{zz}(B_y)$ is strongly suppressed until B_y exceeds the threshold, and then σ_{zz} increases sharply. The value of E_g can be determined from the measured threshold field B_y via Eq. (35). Figure 8 corresponds to the anion superstructure of $(TMTSF)_2ClO_4$. In this case, the eigenfunctions of different bands $\alpha=-\beta$ are orthogonal so the matrix element M_{-+} vanishes for $q_y=0$ (see Appendix). Thus, in order to get a nonzero interlayer conductivity in $(TMTSF)_2ClO_4$, it is necessary to have a nonzero component $B_x \neq 0$ so that $q_y \neq 0$.

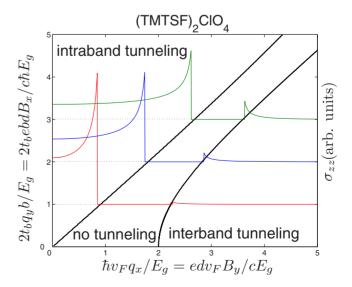


FIG. 8. (Color online) The same as in Fig. 7 but for the super-structure of (TMTSF)₂ClO₄.

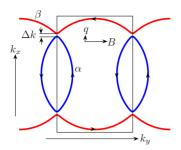


FIG. 9. (Color online) The in-plane Fermi surface of κ -(ET)₂Cu(NCS)₂. The α and β branches of the Fermi surface are separated by the distance Δk in the momentum space.

According to the measurements in Ref. 18, the Fermi velocity in (TMTSF)₂ClO₄ is $v_F \approx 10^5$ m/s. Substituting this value and the interlayer distance c=1.35 nm (Ref. 1) into Eq. (35) and using the maximal stationary field of 45 T available at National High Magnetic Field Laboratory (NHMFL) in Tallahassee, we find the maximal anion gap $2E_a \approx 70$ K that can be probed using this method. Various estimates of E_g are reviewed in Ref. 61. References 27 and 62 estimated E_g as 40/50 K so the field of 45 T may be sufficient to exceed the threshold [Eq. (35)] at the ambient pressure. The experiment can be also performed in pulsed fields or under pressure, where the anion superstructure is progressively suppressed.⁶³ Measurements of the interlayer conductivity using pulsed magnetic fields of 46 T were performed in $(TMTSF)_2ClO_4$, 64 but the field was applied close to the x axis rather than to the y axis, as required for our effect.

A similar analysis can be also applied to the material κ -(ET)₂Cu(NCS)₂, whose in-plane Fermi surface is shown in Fig. 9. The separation Δk between the α and β branches of the Fermi surface can be measured by applying an in-plane magnetic field in the horizontal direction in Fig. 9. This field shifts the Fermi surface of one layer by the vector \mathbf{q} shown in Fig. 9. The threshold magnetic field, at which the α branch in one layer starts to touch the β branch in the other layer, can be calculated from Eq. (28). Using Δk =0.17 nm⁻¹ and the interlayer distance c=1.62 nm, $^{1.65}$ we estimate that the threshold magnetic field is of the order of 430 T, which is beyond the current experimental capabilities.

VII. CONCLUSIONS

We have shown that the modifications of the electron dispersion due to the anion ordering in $(TMTSF)_2ReO_4$ and $(TMTSF)_2ClO_4$ generate effective tunneling amplitudes between many distant chains. These amplitudes cause peaks in the interlayer conductivity σ_{zz} at many Lebed magic angles [Eq. (1)]. The different wave vectors of the anion ordering, $\mathbf{Q} = (0, 1/2, 1/2)$ in $(TMTSF)_2ReO_4$ and $\mathbf{Q} = (0, 1/2, 0)$ in $(TMTSF)_2ClO_4$, result in the odd and even Lebed magic angles, as observed experimentally. Our theory also explains why the Lebed oscillations are strong and the DKC oscillations are weak in $(TMTSF)_2ReO_4$, and vice versa in $(TMTSF)_2ClO_4$, as observed experimentally.

When a strong magnetic field is applied parallel to the layers and B_{ν} exceeds a certain threshold, then interlayer

tunneling between different branches of the Fermi surface, produced by folding of the Brillouin zone, should become possible. This effect would be observed as a sharp increase in interlayer conductivity. It can be utilized for a direct measurement of the anion gap E_g . Theoretical description of this effect required a quantum-mechanical treatment of the wave functions confined to different layers and cannot be achieved within the framework of quasiclassical electron orbits on a warped Fermi surface.

Experimental observation of the high number of magic angles (up to 21 in Ref. 40) demonstrates a very high level of quantum coherence achieved in the Q1D organic conductors at low temperatures. This is remarkable given that the (TMTSF)₂X materials have strong electron interactions. In different parts of their rich phase diagram, these materials have the Mott insulating phase and other exotic phases.^{1,2} It would be very interesting to study what happens to AMRO when the system is driven toward the Mott state using pressure or other variables.

We point out that the theory of the angular magnetoresistance oscillations (AMRO) in Q1D conductors is equivalent to the mathematically description of the Mach-Zehnder interference in a driven superconducting qubit^{49–53} and of laser cooling in ion traps.⁵⁴ The similarity in the behavior of these systems demonstrates that quantum coherence in the Q1D organic conductors at low temperatures is as high as in the superconducting qubits and ion traps, which are actively considered for applications in quantum computing and quantum information. Thus, the physics of Q1D conductors may have applications in quantum engineering well beyond the domain of solid-state material science.

ACKNOWLEDGMENTS

V.M.Y. is grateful for the discussions with W. Kang, S. Hill, M. J. Naughton, S. Uji, W. D Oliver, and S. Ashhab, and for the electronic mail communications with A. G. Lebed and L. Levitov.

APPENDIX: CALCULATION OF THE MATRIX ELEMENTS

In this appendix, we calculate the matrix elements of interlayer tunneling introduced in Eq. (29).

In the case of $(TMTSF)_2ClO_4$, the interlayer tunneling with the amplitude t_c occurs between the chains of the same type, as shown in Fig. 1(b).⁵⁶ The in-plane Hamiltonians of two adjacent layers are given by the same expression,

$$\hat{H} = \begin{pmatrix} E_g & 2t_b \cos(k_y b) \\ 2t_b \cos(k_y b) & -E_g \end{pmatrix}. \tag{A1}$$

The eigenvalues λ_{\pm} and the eigenvectors $|\psi_{\pm}\rangle$ of the Hamiltonian (A1) are

$$\lambda_{\pm} = \pm \sqrt{[2t_b \cos(k_v b)]^2 + E_g^2},$$
 (A2)

$$|\psi_{\pm}(k_y)\rangle = \frac{1}{N_{\pm}}(\lambda_{\pm} + E_g, 2t_b \cos k_y b), \qquad (A3)$$

and

$$N_{\alpha} = \sqrt{\left[2t_b \cos(k_y b)\right]^2 + (\lambda_{\alpha} + E_g)^2}.$$
 (A4)

The matrix elements of tunneling are proportional to the scalar products of the wave functions in adjacent layers,

$$M_{--} = \langle \psi_{-}(k_{v} + q_{v}) | \psi_{-}(k_{v}) \rangle, \tag{A5}$$

$$M_{++} = \langle \psi_{+}(k_{v} + q_{v}) | \psi_{+}(k_{v}) \rangle,$$
 (A6)

for tunneling between the same kinds of bands and

$$M_{-+} = \langle \psi_{-}(k_{v} + q_{v}) | \psi_{+}(k_{v}) \rangle$$
 (A7)

between different kinds of bands. It is clear from Eq. (A7) that M_{-+} vanishes for q_y =0 because $|\psi_+(k_y)\rangle$ and $|\psi_-(k_y)\rangle$ are orthogonal.

In the case of $(TMTSF)_2ReO_4$, the interlayer tunneling with the amplitude t_c occurs between the chains of different types. The in-plane Hamiltonian of one layer has the form (A1), whereas the sign of E_g is reversed in the Hamiltonian H' of another layer

$$H' = \begin{pmatrix} -E_g & 2t_b \cos(k_y b) \\ 2t_b \cos(k_y b) & E_g \end{pmatrix}.$$
 (A8)

The eigenvalues of H' are the same as in Eq. (A2) but the corresponding eigenvectors are different,

$$|\psi'_{\pm}(k_y)\rangle = \frac{1}{N'_{+}}(\lambda_{\pm} - E_g, 2t_b \cos k_y b),$$
 (A9)

$$N'_{+} = N_{-}, \quad N'_{-} = N_{+}.$$
 (A10)

The scalar products of the wave functions in the adjacent layers now are

$$M_{--} = \langle \psi'_{-}(k_{y} + q_{y}) | \psi_{-}(k_{y}) \rangle, \tag{A11}$$

$$M_{++} = \langle \psi'_{+}(k_{y} + q_{y}) | \psi_{+}(k_{y}) \rangle,$$
 (A12)

for the same kinds of bands and

$$M_{-+} = \langle \psi'_{-}(k_{v} + q_{v}) | \psi_{+}(k_{v}) \rangle$$
 (A13)

for different kinds of bands. Now M_{-+} does not vanish for $q_v = 0$ because $|\psi_+(k_v)\rangle$ and $|\psi_-(k_v)\rangle$ are not orthogonal.

¹T. Ishiguro, K. Yamaji, and G. Saito, *Organic Superconductors* (Springer, Berlin, 1998).

² Physics of Organic Superconductors and Conductors, edited by A. G. Lebed (Springer, Berlin, 2008).

³ A. G. Lebed, JETP Lett. **43**, 174 (1986); A. G. Lebed and P. Bak, Phys. Rev. Lett. **63**, 1315 (1989).

⁴T. Osada, A. Kawasumi, S. Kagoshima, N. Miura, and G. Saito, Phys. Rev. Lett. **66**, 1525 (1991).

⁵M. J. Naughton, O. H. Chung, M. Chaparala, X. Bu, and P. Coppens, Phys. Rev. Lett. **67**, 3712 (1991).

⁶W. Kang, S. T. Hannahs, and P. M. Chaikin, Phys. Rev. Lett. **69**, 2827 (1992); E. I. Chashechkina and P. M. Chaikin, *ibid*. **80**, 2181 (1998); D. G. Clarke, S. P. Strong, P. M. Chaikin, and E. I. Chashechkina, Science **279**, 2071 (1998).

⁷K. Behnia, M. Ribault, and C. Lenoir, Europhys. Lett. **25**, 285 (1994).

⁸G. M. Danner, W. Kang, and P. M. Chaikin, Phys. Rev. Lett. **72**, 3714 (1994).

⁹G. M. Danner and P. M. Chaikin, Phys. Rev. Lett. **75**, 4690 (1995).

¹⁰ H. Yoshino, K. Saito, K. Kikuchi, H. Nishikawa, K. Kobayashi, and I. Ikemoto, J. Phys. Soc. Jpn. **64**, 2307 (1995); H. Yoshino, K. Murata, T. Sasaki, K. Saito, H. Nishikawa, K. Kikuchi, K. Kobayashi, and I. Ikemoto, *ibid.* **66**, 2248 (1997); H. Yoshino, K. Saito, H. Nishikawa, K. Kikuchi, K. Kobayashi, and I. Ikemoto, *ibid.* **66**, 2410 (1997).

¹¹T. Osada, S. Kagoshima, and N. Miura, Phys. Rev. Lett. 77, 5261 (1996).

¹² A. G. Lebed and N. N. Bagmet, Phys. Rev. B **55**, R8654 (1997).

¹³I. J. Lee and M. J. Naughton, Phys. Rev. B **57**, 7423 (1998).

¹⁴I. J. Lee and M. J. Naughton, Phys. Rev. B **58**, R13343 (1998).

¹⁵W. Kang, T. Osada, Y. J. Jo, and H. Kang, Phys. Rev. Lett. **99**, 017002 (2007).

¹⁶W. Kang, Phys. Rev. B **76**, 193103 (2007).

¹⁷A. Ardavan, J. M. Schrama, S. J. Blundell, J. Singleton, W. Hayes, M. Kurmoo, P. Day, and P. Goy, Phys. Rev. Lett. 81, 713 (1998); A. E. Kovalev, S. Hill, and J. S. Qualls, Phys. Rev. B 66, 134513 (2002); Y. Oshima, M. Kimata, K. Kishigi, H. Ohta, K. Koyama, M. Motokawa, H. Nishikawa, K. Kikuchi, and I. Ikemoto, *ibid.* 68, 054526 (2003); A. E. Kovalev, S. Hill, S. Takahashi, T. N. Dhakal, S. Takasaki, J. Yamada, H. Anzai, and J. S. Brooks, J. Appl. Phys. 93, 8665 (2003).

¹⁸S. Takahashi, S. Hill, S. Takasaki, J. Yamada, and H. Anzai, Phys. Rev. B **72**, 024540 (2005).

¹⁹S. Hill, Phys. Rev. B **55**, 4931 (1997).

 ²⁰ S. J. Blundell and J. Singleton, Phys. Rev. B **53**, 5609 (1996); S.
 J. Blundell, A. Ardavan, and J. Singleton, *ibid*. **55**, R6129 (1997).

²¹S. Takahashi, A. Betancur-Rodiguez, S. Hill, S. Takasaki, J. Yamada, and H. Anzai, J. Low Temp. Phys. **142**, 315 (2006).

²²S. Hill and S. Takahashi in Ref. 2, p. 457.

²³ W. Wu, P. M. Chaikin, W. Kang, J. Shinagawa, W. Yu, and S. E. Brown, Phys. Rev. Lett. **94**, 097004 (2005).

²⁴T. Osada, S. Kagoshima, and N. Miura, Phys. Rev. B **46**, 1812 (1992).

²⁵ A. G. Lebed and M. J. Naughton, Phys. Rev. Lett. **91**, 187003 (2003).

²⁶ A. G. Lebed, H. I. Ha, and M. J. Naughton, Phys. Rev. B 71, 132504 (2005).

²⁷H. I. Ha, A. G. Lebed, and M. J. Naughton, Phys. Rev. B 73, 033107 (2006).

²⁸T. Osada, N. Kami, R. Kondo, and S. Kagoshima, Synth. Met. 103, 2024 (1999).

²⁹ H. Yoshino and K. Murata, J. Phys. Soc. Jpn. **68**, 3027 (1999).

³⁰H. Yoshino, A. Oda, T. Sasaki, T. Hanajiri, J. Yamada, S. Nakatsuji, H. Anzai, and K. Murata, J. Phys. Soc. Jpn. 68, 3142

- (1999).
- ³¹ K. Kobayashi, M. Saito, E. Ohmichi, and T. Osada, Phys. Rev. Lett. **96**, 126601 (2006).
- ³²W. Shockley, Phys. Rev. **79**, 191 (1950).
- ³³R. G. Chambers, Proc. Phys. Soc., London, Sect. A **65**, 458 (1952).
- ³⁴ J. M. Ziman, *Principles of Theory of Solids* (Cambridge University Press, Cambridge, England, 1972).
- ³⁵R. H. McKenzie and P. Moses, Phys. Rev. Lett. **81**, 4492 (1998);
 P. Moses and R. H. McKenzie, Phys. Rev. B **60**, 7998 (1999);
 U. Lundin and R. H. McKenzie, *ibid.* **70**, 235122 (2004).
- ³⁶T. Osada and M. Kuraguchi, Synth. Met. **133-134**, 75 (2003); T. Osada, K. Kobayashi, and E. Ohmichi, *ibid.* **135-136**, 653 (2003); T. Osada, Physica E (Amsterdam) **12**, 272 (2002); T. Osada, M. Kuraguchi, K. Kobayashi, and E. Ohmichi, Synth. Met. **18**, 200 (2003).
- ³⁷B. K. Cooper and V. M. Yakovenko, Phys. Rev. Lett. **96**, 037001 (2006).
- ³⁸ W. Wu, I. J. Lee, and P. M. Chaikin, Phys. Rev. Lett. **91**, 056601 (2003); N. P. Ong, W. Wu, P. M. Chaikin, and P. W. Anderson, Europhys. Lett. **66**, 579 (2004); W. Wu, N. P. Ong, and P. M. Chaikin, Phys. Rev. B **72**, 235116 (2005); E. S. Choi, J. S. Brooks, H. Kang, Y. J. Jo, and W. Kang, Phys. Rev. Lett. **95**, 187001 (2005); M. S. Nam, A. Ardavan, W. Wu, and P. M. Chaikin, Phys. Rev. B **74**, 073105 (2006); W. Wu and P. M. Chaikin, *ibid.* **76**, 153102 (2007).
- ³⁹ W. Kang, Y. J. Jo, and H. Y. Kang, J. Phys.: Conf. Ser. **51**, 355 (2006).
- ⁴⁰ H. Kang, Y. J. Jo, S. Uji, and W. Kang, Phys. Rev. B **68**, 132508 (2003).
- ⁴¹E. I. Chashechkina and P. M. Chaikin, Phys. Rev. B **65**, 012405 (2001).
- ⁴²K. Maki, Phys. Rev. B **45**, R5111 (1992).
- ⁴³ A. G. Lebed, N. N. Bagmet, and M. J. Naughton, Phys. Rev. Lett. **93**, 157006 (2004).
- ⁴⁴ A. G. Lebed, N. N. Bagmet, and M. J. Naughton, J. Phys. IV (France) **114**, 77 (2004).
- ⁴⁵V. M. Yakovenko, Europhys. Lett. 3, 1041 (1987); Sov. Phys. JETP 66, 355 (1987).
- ⁴⁶V. M. Yakovenko, Phys. Rev. Lett. **61**, 2276 (1988).
- ⁴⁷ A. G. Lebed, Phys. Rev. Lett. **95**, 247003 (2005).
- ⁴⁸ N. Joo, P. Auban-Senzier, C. R. Pasquier, S. Yonezawa, R. Higashinaka, Y. Maeno, S. Haddad, S. Charfi-Kaddour, M. Héritier, K. Bechgaard, and D. Jérome, Eur. Phys. J. B **52**, 337 (2006).
- ⁴⁹W. D. Oliver, Y. Yu, J. C. Lee, K. K. Berggren, L. S. Levitov, and T. P. Orlando, Science **310**, 1653 (2005).
- ⁵⁰D. M. Berns, W. D. Oliver, S. O. Valenzuela, A. V. Shytov, K. K.

- Berggren, L. S. Levitov, and T. P. Orlando, Phys. Rev. Lett. 97, 150502 (2006).
- ⁵¹M. Sillanpaa, T. Lehtinen, A. Paila, Y. Makhlin, and P. Hakonen, Phys. Rev. Lett. **96**, 187002 (2006).
- ⁵² A. Izmalkov, S. H. W. van der Ploeg, S. N. Shevchenko, M. Grajcar, E. Il'ichev, U. Hubner, A. N. Omelyanchouk, and H.-G. Meyer, Phys. Rev. Lett. **101**, 017003 (2008).
- ⁵³S. Ashhab, J. R. Johansson, A. M. Zagoskin, and F. Nori, Phys. Rev. A **75**, 063414 (2007).
- ⁵⁴R. G. DeVoe, J. Hoffnagle, and R. G. Brewer, Phys. Rev. A **39**, 4362 (1989); R. Blümel, C. Kappler, W. Quint, and H. Walther, *ibid.* **40**, 808 (1989).
- ⁵⁵Eq. (12) in Ref. 37 gives a similar expression for σ_{zz} in the case of multiple tunneling amplitudes t_l . However, it contains an error and should be replaced by the correct Eqs. (13) and (16) given here.
- ⁵⁶In Secs. IV and VI, we ignore the tunneling amplitude t'_c introduced in Sec. III and consider only the main amplitude t_c . The effects discussed in Secs. IV and VI can be obtained already at t'_c =0.
- ⁵⁷ J. P. Eisenstein, T. J. Gramila, L. N. Pfeiffer, and K. W. West, Phys. Rev. B **44**, 6511 (1991).
- ⁵⁸J. A. Simmons, S. K. Lyo, J. F. Klem, M. E. Sherwin, and J. R. Wendt, Phys. Rev. B **47**, 15741 (1993).
- ⁵⁹ V. M. Yakovenko and B. K. Cooper, Physica E (Amsterdam) 34, 128 (2006).
- ⁶⁰G. D. Mahan, *Many-Particle Physics*, 2nd ed. (Plenum, New York, 1990).
- ⁶¹S. Haddad, S. Charfi-Kaddour, M. Héritier, and R. Bennaceur, Phys. Rev. B **72**, 085104 (2005).
- ⁶²S. Uji, T. Terashima, H. Aoki, J. S. Brooks, M. Tokumoto, S. Takasaki, J. Yamada, and H. Anzai, Phys. Rev. B 53, 14399 (1996).
- ⁶³ W. Kang, S. T. Hannahs, and P. M. Chaikin, Phys. Rev. Lett. **70**, 3091 (1993); H. Shinagawa, S. Kagoshima, T. Osada, and N. Miura, Physica B (Amsterdam) **201**, 490 (1994); H. Shinagawa, S. Kagoshima, T. Osada, and N. Miura, Synth. Met. **70**, 759 (1995); E. I. Chashechkina and P. M. Chaikin, Phys. Rev. B **56**, 13658 (1997).
- ⁶⁴ H. Yoshino, Z. Bayindir, J. Roy, B. Show, H.-I. Ha, A. G. Lebed, M. J. Naughton, K. Kikuchi, H. Nishikawa, and K. Murata, J. Phys.: Conf. Ser. **51**, 339 (2006); H. Yoshino, Z. Bayindir, J. Roy, B. Shaw, H.-I. Ha, A. Lebed, and M. J. Naughton, J. Low Temp. Phys. **142**, 323 (2007).
- ⁶⁵P. A. Goddard, S. J. Blundell, J. Singleton, R. D. McDonald, A. Ardavan, A. Narduzzo, J. A. Schlueter, A. M. Kini, and T. Sasaki, Phys. Rev. B 69, 174509 (2004).